





Explore BeefEater

CONTENTS

CONTENTS	
EXPLORE BEEFEATER®	
MOBILE	
BUGG [®]	
Signature®	
Discovery®	1
BUILT-IN	
Signature ProLine™	2
Signature®	2
Discovery®	3
OUTDOOR KITCHEN	
Artisan	3
Discovery®	4
Rangehood	4
Outdoor display fridges	4
Outdoor Built-in components	4
ACCESSORIES	4
SPECIFICATIONS	4
DIMENSIONS	5





If you love easy outdoor entertaining, a great barbecue is essential. And that's where BeefEater comes in. With a functional, stylish design, excellent durability and a great range of features, our barbecues will complement any outdoor setting and cook up the perfect meal every time. So whether you're searing a steak or slow cooking the perfect roast, a BeefEater makes entertaining a breeze.

Take gourmet cooking anywhere, anytime with the outstanding BUGG.

Compact in size but big on technology, features and engineering, BUGG is the versatile barbecue that's perfect for all occasions.

Cook with the hood up, for crispier and tastier grilling. Or pull the hood down for slow-cooked succulent roasts.

1. Powerful performance

Two powerful, independently controlled stainless steel burners ensure a superior performance.

2. Versatile cooking

Barbecue your way with the hood up or down, a must for those who love to entertain. Plus an integrated 4. Easy to clean and pack away thermometer comes standard. With a large cooking surface you can easily accommodate larger gatherings too.

3. Heat control without flare-ups

Dual temperature control ensures even heat without flare-ups, while the integrated thermometer ensures perfect results. BUGG's high performance Quartz Start Ignition fires up first time, every time.

Everything's easy with the BUGG. The locked-in grease tray and easy-clean hood ensure there are no spills or mess. The smart, detachable shelves and accessory hooks means it's easy to pack and go.









BUGG GRAPHITE WITH STAND

BB49926

- Easy clean vitreous enamel coated hood with spring assist.
- Integrated thermometer with reinforced detachable shelves.
- Sturdy and easy to move stand with large storage rack.



BUGG AMBER

BB18224

- Take gourmet barbecuing anywhere with the powerful, compact, ultra stylish BUGG.
- Versatile ½ plate ½ grill rust resistent enamelled cast iron cooking surface.
- Easy clean vitreous enamel coated hood with spring assist.
- Wall mount (BB23330) sold separately, see page 46.



BUGG AMBER WITH STAND

BB49924

- Easy clean vitreous enamel coated hood with spring assist.
- Integrated thermometer with reinforced detachable shelves.
- Sturdy and easy to move stand with large storage rack.



BUGG GRAPHITE

BB18226

- Take gourmet barbecuing anywhere with the powerful, compact, ultra stylish BLIGG
- stylish BUGG.

 Versatile ½ plate ½ grill rust resistent enamelled cast iron cooking surface.
- Easy clean vitreous enamel coated hood with spring assist.
- Wall mount (BB23330) sold separately, see page 46.



Chocolate and macadamia nut brownies

Serves 6

Ingredients

125 grams unsalted butter 100 grams dark chocolate

220 grams caster sugar

½ cup (125ml) hot water

 ${\tt 3}$ teaspoons espresso coffee

40 grams cocoa powder

45 grams plain flour

85 grams self raising flour

100 grams macadamia nuts, crushed

1 egg, lightly beaten

Method

Heat BeefEater barbecue to 160°C.

Combine butter, chocolate, sugar, coffee, hot water in heatproof bowl. Place bowl over saucepan of simmering water and stir until sugar dissolves.

Remove bowl from pan and stir through cocoa, both flours and macadamia nuts. Whisk to smooth mixture. Allow mixture to cool slightly then stir through egg.

Line BUGG Baking Tray with BUGG Teflon Liner and pour brownie mixture in. Bake with lid closed on BeefEater barbecue for approximately 25 minutes or until a skewer inserted into brownies comes out clean.

Once cool, cut and serve.

Signature Series

Make a statement outdoors. Our Signature Series offers the ultimate barbecuing experience with powerful four and five burner options available. Designed to suit your home and lifestyle, these magnificent barbecues are packed with state-of-the-art features to make entertaining easy.



SIGNATURE SL4000 5 BURNER

BS30060

- Stainless steel barbecue frame with rust resistant stainless steel cooktop and integrated side burner.
- Stainless steel roasting hood with glass viewing window and internal lights.
- Stainless steel heavy duty cabinet trolley with multi-purpose sliding drawers and storage compartments.



- 1. Durable rust resistant cast cooktop
 Made from porcelain enamel
 coated cast iron, one of the
 toughest coatings available.
 Solid stainless steel cooktops
 are also available.
- 2. Vaporizer grid and reflector system with anti-flare technology Anti-flare technology reduces annoying flare-up and heat loss for faster cooking and superior fuel economy.
- 3. Integrated convection roasting hood

Experience cooking perfection in vitreous enamel or stainless steel. The removable roasting hood also includes an on-board temperature gauge and warming rack.

- **4.** Integrated Quartz Start Ignition
 Our innovative titanium-coated
 system ensures durable and
 hassle free ignition first time
 everytime.
- 5. Signature carts and trolleys
 Our luxury carts made of durable stainless steel are built to last.
 Wheel away convenience with snappy heavy duty wheels and lockable castors.



For added peace of mind, each burner also has a blue safety LED, which remains lit while the knob is turned on. This helpful reminder ensures you never accidentally leave your barbecue on. (SL4000 only)

Recipe by Mark Jensen (Red Lantern, Salmon and Bear)





SIGNATURE SL4000 4 BURNER

BS30050

- Stainless steel barbecue frame with rust resistant stainless steel cooktop and integrated side burner.
- Stainless steel roasting hood with glass viewing. window and internal lights.
- Stainless steel heavy duty cabinet trolley with multi-purpose sliding drawers and storage compartments.



Image shown with optional rotisserie sold separately

SIGNATURE PLUS 5 BURNER

BS19650

- Stainless steel barbecue frame with rust resistant porcelain cast iron cooktop and side burner.
- Stainless steel roasting hood with glass viewing window.
- Large removable stainless steel warming rack.
- Stainless steel heavy duty cabinet trolley with storage baskets, condiment racks and expandable towel drying rack.

SIGNATURE PREMIUM PLUS, 5 BURNER

BS19640

- Stainless steel barbecue frame with rust resistant Stainless Steel cooktop and side burner.
- Stainless steel roasting hood with glass viewing window.
- Large removable stainless steel warming rack.
- Stainless steel heavy duty cabinet trolley with storage baskets, condiment racks and expandable towel drying rack.



Image shown with optional rotisserie sold separately

SIGNATURE PLUS 4 BURNER

BS19750

- Stainless steel barbecue frame with rust resistant porcelain cast iron cooktop and side burner.
- Stainless steel roasting hood with glass viewing window.
- Large removable stainless steel warming rack.
- Stainless steel heavy duty cabinet trolley with storage baskets, condiment racks and expandable towel drying rack.



Image shown with optional rotisserie sold separately

Image shown with optional rotisserie sold separately

SIGNATURE PREMIUM PLUS, 4 BURNER

BS19440

- Stainless steel barbecue frame with rust resistant stainless steel cooktop and side burner.
- Stainless steel roasting hood with glass viewing window.
- Large removable stainless steel warming rack.
- Stainless steel heavy duty cabinet trolley with storage baskets, condiment racks and expandable towel drying rack.



SIGNATURE 3000S 4 BURNER

BS19340

- Stainless steel barbecue frame with rust resistant porcelain coated cast iron cooktop and removable stainless steel warming rack.
- Stylish stainless steel cabinet trolley with doors and side shelves.





SIGNATURE 3000S 5 BURNER

BS19350

- Stainless steel barbecue frame with rust resistant porcelain coated cast iron cooktop and removable stainless steel warming rack.
- Stylish stainless steel cabinet trolley with doors and side shelves.

SIGNATURE 3000E 5 BURNER

BS19252

- Vitreous enamel roasting hood with large glass viewing window.
- viewing window.

 Rust resistant porcelain cast iron cooktop and large removable stainless steel warming rack.

 Stylish stainless steel
- Stylish stainless steel cabinet trolley with doors and side shelves.





SIGNATURE 3000E 4 BURNER

BS19242

- Vitreous enamel roasting hood with large glass viewing window.
- Rust resistant porcelain cast iron cooktop and large removable stainless steel warming rack.
- Stylish stainless steel cabinet trolley with doors and side shelves.



Discovery Series

Discover the joy of life outdoors with a classic Australian barbecue. Ideal for all occasions, you'll love how easy it is to use, and your family and friends will love the succulent flavours. Designed to impress, choose from stainless steel or black enamel with integrated side burner and rust resistant grills.



1. Durable rust resistant cast cooktop

Made from porcelain enamel coated cast iron, one of the toughest coatings available. Solid stainless steel cooktops are also available.

2. Vaporizer grid system

Reduces annoying flare-ups and heat loss for faster cooking and superior fuel economy.

3. Integrated convection roasting hood

Experience cooking perfection in vitreous enamel or stainless steel. The removable roasting hood also includes an on-board temperature gauge and warming rack.

4. Integrated Quartz Start Ignition
Our innovative titanium-coated
system ensures durable and
hassle-free ignition, first time,
every time.



DISCOVERY 1100S, 5 BURNER

BD47950

- Double lined stainless steel roll back roasting hood with large viewing window.
- Rust resistent porcelain enamel coated cast iron cooktop.
- · Large removable warming rack.
- Stainless steel cabinet trolley with stainless steel doors, side shelf and side burner.

DISCOVERY 1100S 4 BURNER

BD47940

- Double lined stainless steel roll back roasting hood with large viewing window.
- Rust resistent porcelain enamel coated cast iron cooktop.
- · Large removable warming rack.
- Stainless steel cabinet trolley with stainless steel doors, side shelf and side burner.





DISCOVERY 1100E 5 BURNER

BD47852

- Vitreous enamel roll back roasting hood with large viewing window and temperature gauge.
- Durable vitreous enamel barbecue frame with rust resistant porcelain coated cast iron cooktop.
- Strong quality die cast side shelves and side burner with powder coated lid.

DISCOVERY 1100E 4 BURNER

BD47842

- Vitreous enamel roll back roasting hood with large viewing window and temperature gauge.
- Durable vitreous enamel barbecue frame with rust resistant porcelain coated cast iron cooktop.
- Strong quality die cast side shelves and side burner with powder coated lid.





DISCOVERY 1100E 3 BURNER

BD47832

- Vitreous enamel roll back roasting hood with large viewing window and temperature gauge.
- Durable vitreous enamel barbecue frame with rust resistant porcelain coated cast iron cooktop.
- Strong quality die cast side shelves and side burner with powder coated lid.



Skewers of Halloumi, pickled onions and caramelized heirloom carrots, honey and almond dressing

Serves 6

Ingredients

12 pieces of halloumi cut into approximately 2cm cubes

24 cocktail pickle onions

12 heirloom carrots caramelized in honey and butter then cut into 2cm lengths

12 x 15 cm bamboo skewers

125g almonds chopped

50g butter

1 tablespoon chardonnay vinegar

juice of 1 lemon

100mls olive oil

Method

Place 1 piece of halloumi followed by 1 cocktail onion followed by one piece of carrot on a bamboo skewer. Repeat the process so you have 2 pieces of each ingredient on a skewer then dress the remaining skewers and set them aside.

To make the dressing place the almonds and butter in a saucepan over medium heat. Cook until the butter starts to foam and turns brown. Add the honey and bring everything to the boil. Reduce the liquid by half then add the vinegar and lemon juice and reduce by two thirds. Remove from the heat and allow to cool. Once cool add the olive oil.

To serve heat the BeefEater barbecue to medium high heat. Once hot lightly oil the skewers then char grill until the halloumi is golden. Arrange on a serving platter and dress with the honey and almond dressing.

Recipe by Mark Jensen (Red Lantern, Salmon and Bear)





DISCOVERY 1000E 5 BURNER

BDMG524BA

- Easy clean vitreous enamel roasting hood with temperature gauge.
- Porcelain coated cast iron cooktop with wire chrome warming rack and side burner.
- Powder coated trolley with braced doors.

DISCOVERY 1000E 4 BURNER

BDMG424BA

- Easy clean vitreous enamel roasting hood and temperature gauge.
- Porcelain coated cast iron cooktop with wire chrome warming rack and side burner.
- Powder coated trolley with braced doors.





DISCOVERY 1000E 5 BURNER

BDMG520BA

- Easy clean vitreous enamel roasting hood with temperature gauge.
- Porcelain coated cast iron cooktop with wire chrome warming rack.
- Powder coated trolley with braced doors.

DISCOVERY 1000E 4 BURNER

BDMG420BA

- Easy clean vitreous enamel roasting hood with temperature gauge.
- Porcelain coated cast iron cooktop with wire chrome warming rack.
- Powder coated trolley with braced doors.



CLUBMAN SERIES

Whether you're hosting a big family event or entertaining friends at the local park, enjoy the freedom of cooking anywhere outdoors with the BeefEater Clubman. Designed for mobility and durability, its convenient folding legs and huge cooking area make it ideal for any occasion. Perfect for families, schools and sporting clubs, the BeefEater Clubman can handle anything you can throw at it, or on it. Choose from a stainless steel or black powder coat finish.

CLUBMAN 4 BURNER STAINLESS STEEL

BD16440

- · Stylish stainless steel finish.
- High output burners and sturdy trolley.
- Removable plate, weather proof lid and front grease cup.





CLUBMAN 4 BURNER BLACK

BD16640

- · Black mild steel finish.
- High output burners and sturdy trolley.
- Removable plate, weather proof lid and front grease cup.

Spicy mango barbecue pork chops



Serves 6

Ingredients

2 tbsp. curry powder
1 cup mango chutney
1/4 of a pineapple peeled
1/2 bunch coriander washed
Juice and zest of 1 lemon
8 tbsp olive oil
6 pork chops

Method

To make the paste, place all ingredients except for meat into a food processor (or mortar) and process into a paste.

Massage paste into the meat and let it stand for 10-20 minutes, or overnight for a deeper flavour.

Preheat BeefEater barbecue and cook meat on medium heat until it is cooked through (approx. 10 minutes on each side).

Rest meat for 5-10 minutes before serving.




Built-in Range

Imagine your choice of barbecue, built in to your own luxury outdoor living area. Created to complement all styles and tastes.

These built-in barbecues are available with either a roasting hood or slimline lid, in a sleek, durable stainless steel finish or weather resistant enamel finish.





Signature ProLine series

Outdoor entertaining never looked so good.
With a sleek linear design and uncompromising power, the BeefEater range of Signature ProLine integrated barbecues offers an array of premium features like the multipurpose cast iron furnishings, powerful side burner, and a superior oil management system. It's everything you want in a barbecue and more.



1. Sleek linear design

With its distinctive linear design, the BeefEater Signature ProLine barbecue range is sure to impress. Sleek lines, cutting-edge style and a top-class range of innovative features have created the perfect addition to your outdoor entertaining area.

2. Even heat distribution

The state-of-the-art cooking surface features six powerful burners to ensure precise heat distribution and amazing results every time. Plus you'll enjoy peace of mind knowing that your food will always be cooked evenly and just the way you like it.

3. Intuitive controls

Designed for form and function, the ergonomic controls complement any suitable bench or workspace. Each control features power level indicators to eliminate guesswork and ensure perfect results every time.

4. Effortless entertaining

Turn everyday outdoor entertaining into a gourmet experience. The optional integrated side burner is designed to sit alongside the integrated barbecue. With uncompromised power and lashings of style, you can easily cater to any number of guests and their tastes.

5. Superior oil management system

Healthier cooking and an easy-toclean barbecue are yours thanks to the superior oil management system. Oil and waste run into easily removable containers at the front of the barbecue, while the unique angled surface drains oil away from food.

6. Reliable cast

Enjoy fast heat-up, superior heat retention and consistent cooking results with the cast grill and cast hotplate. The cast elements are also simple to clean, so you can keep your barbecue looking its best for many years to come.

7. Flame failure

Models available with flame failure safety device.





SIGNATURE PROLINE™ 6 BURNER BUILT-IN BARBECUE WITH LID

BSL158ANG

- Commercial grade 304 stainless steel on all external surfaces, trim surrounds and control knob caps.
- 6 stainless steel burners with total rating of 71 MJ/h.
- Intuitive side mounted controls, with laser etched power level indicators.
- Electronic ignition through control knobs.
- · With flame failure safety device.
- · LPG conversion kit included.



BSH158SANG

- Commercial grade 304 stainless steel on all external surfaces, trim surrounds and control knob caps.
- 6 stainless steel burners with total rating of 71 MJ/h.
- Intuitive side mounted controls, with laser etched power level indicators.
- Dual-layered roasting hood with integrated temperature gauge and warming rack.
- Electronic ignition through control knobs.
- · With flame failure safety device.
- LPG conversion kit included.





SIGNATURE PROLINE BUILT-IN SIDE BURNER

BSW318SA

- Commercial grade 304 stainless steel on all external surfaces, trim surrounds and control knob caps.
- Powerful triple ring 23MJ/h burner with Piezo ignition and flame thrower.
- Cast iron trivet for both wok and flat pan cooking.
- Intuitive front mounted control, with laser etched power level indicators.
- · With flame failure safety device.
- LPG conversion kit included.



Signature Built-in range

Make a statement outdoors with our Signature series of built-in barbecues.
Designed to suit your home and lifestyle, these magnificent barbecues are packed with features to make outdoor entertaining easy.



SIGNATURE SL4000 SERIES

BS31560

- This premium stainless steel barbecue will add style to your alfresco area.
- Top features include clever internal lights, stainless steel cooktops, an integrated side burner.
- Stainless steel roasting hood with glass viewing window.



SIGNATURE SL4000 4 BURNER

BS31550

- This premium stainless steel barbecue will add style to your alfresco area.
- Top features include clever internal lights, stainless steel cooktops, and integrated side burner.
- Stainless steel roasting hood with glass viewing window.



SIGNATURE 3000SS 5 BURNER

BS12850S

- Stainless steel barbecue frame with rust resistant stainless steel cooktop.
- Stainless steel roasting hood with glass viewing window.
- Large removable stainless steel warming rack.



SIGNATURE 3000SS 4 BURNER

BS1284OS

- Stainless steel barbecue frame with rust resistant stainless steel cooktop.
- Stainless steel roasting hood with glass viewing window.
- Large removable stainless steel warming rack.





SIGNATURE 3000S 5 BURNER, FLAME FAILURE

BS12350

- Flame Failure A safety device to stop the gas flow where flame fails.
- Stainless steel roasting hood with large glass viewing window.
- Rust resistant porcelain coated cast iron cooktop
- Large removable stainless steel warming rack.

SIGNATURE 3000S 4 BURNER, FLAME FAILURE

BS12340

- Flame Failure A safety device to stop the gas flow where flame fails.
- Stainless steel roasting hood with large glass viewing window.
- Rust resistant porcelain coated cast iron cooktop.
- Large removable stainless steel warming rack.



man S man S man S some

SIGNATURE 3000S 5 BURNER

BS12850

- Stainless steel roasting hood with large glass viewing window.
- Rust resistant porcelain enamel coated cast iron cooktop.
- Large removable stainless steel warming rack.

SIGNATURE 3000S 4 BURNER

BS12840

- Stainless steel roasting hood with large glass viewing window.
- Rust resistant porcelain enamel coated cast iron cooktop.
- Large removable stainless steel warming rack.







SIGNATURE 3000E 5 BURNER

BS19952

- Vitreous enamel roasting hood with large glass viewing window.
- Rust resistant porcelain coated cast iron cooktop.
- Large removable stainless steel warming rack.



SIGNATURE 3000E 4 BURNER

BS19942

- · Vitreous enamel roasting hood with large glass viewing window.
- Rust resistant porcelain coated cast iron cooktop.
- Large removable stainless steel warming rack.

Signature 2000 Series

Introducing the new 2000 series to our Signature built-in range. The new models feature a unique hybrid design consisting of an enamel burner box and stainless steel roasting hood combined with a larger, easy viewing window. With powerful burners and a heavy duty cast iron cooktop, you can enjoy good looks and superior cooking results outdoors.





SIGNATURE 2000ES 5 BURNER

BSB2O5OSA

- Powerful 17MJ burners for even heat distribution.
- Dual oil collection system.
- Heavy duty cast iron premium cooktop.
- · Vaporizer grid for reduced flare ups.
- Roasting hood with temperature gauge and large viewing window.

SIGNATURE 2000ES 4 BURNER

BSB2O4OSA

- Powerful 17MJ burners for even heat distribution.
- Dual oil collection system.
- · Heavy duty cast iron premium cooktop.
- · Vaporizer grid for reduced flare ups.
- Roasting hood with temperature gauge and large viewing window.





Discovery Built-in

Ready to take your barbecuing to the next level? Four or five robust burners will cook your meal perfectly. Plus you can watch it sizzle through the viewing window built in to the convection roasting hood. These barbecues are great for family entertaining.





DISCOVERY 1100S 5 BURNER

BD16350*

- Double lined stainless steel roll back roasting hood with large viewing window.
- Rust resistant vitreous coated cast iron cooktop.
- · Large removable warming rack.

*see page 49 for built-in brackets and trim kits.



DISCOVERY 1100S 4 BURNER

BD16340

- Double lined stainless steel roll back roasting hood with large viewing window.
- Rust resistant porcelain coated cast iron cooktop.
- · Large removable warming rack.





DISCOVERY 1100E 5 BURNER

BD16252

- Vitreous enamel roll back roasting hood with large viewing window and temperature gauge
- Durable vitreous enamel barbecue frame with rust resistant porcelain coated cast iron cooktop.

DISCOVERY 1100E 4 BURNER

BD16242

- Vitreous enamel roll back roasting hood with large viewing window and temperature gauge.
- Durable vitreous enamel barbecue frame with rust resistant porcelain coated cast iron cooktop.





DISCOVERY 1100E 3 BURNER

BD16232

- Vitreous enamel roll back roasting hood with large viewing window and temperature gauge.
- Durable vitreous enamel barbecue frame with rust resistant porcelain coated cast iron cooktop.



Grass fed sirloin with a leek and mushroom reduction

rves 6

Ingredients

3 tablespoons fish sauce

1 garlic clove, minced

1 teaspoon minced pickled chilli

1 tablespoon olive oil

6 x 220 grams grass fed Black Angus sirloin steaks

Reductio

100 grams butter

1 leek, finely cut into rings

2 cloves garlic, minced

4 cups (1L) beef stock

250 grams mushrooms, sliced 3mm wide

sea sal

pepper

Method

Heat BeefEater Discovery Barbecue or BUGG to medium to high heat. Combine marinade ingredients, add sirloin and mix well. For medium rare, cook sirloin for 3 minutes on each side. Remove and allow to rest for 5 minutes before serving.

To make reduction, place large saucepan over medium heat. Add butter, leek and garlic to pan and cook slowly until leeks start to caramelize. Add beef stock and reduce by half. Meanwhile, cook mushrooms over chargrill at high heat. Once cooked, add mushrooms to sauce and serve with steak.

Serving suggestion, serve with mash potato and garnished with slice green beans.

Artisan Outdoor Kitchen

Now you can create the outdoor kitchen of your dreams. BeefEater's Artisan collection enables you to design and choose all the elements you need for luxury outdoor living and effortless entertaining. Enjoy chilled drinks from your outdoor display fridge as you cook up a mouth-watering roast for your family. Or simply throw on a few steaks for a relaxed, easy meal. With a modular design to suit your layout from L-shape to straight line configurations. It's an entertainer's dream and it's all yours with BeefEater.



Recipe by Mark Jensen (Red Lantern, Salmon and Bear)





ARTISAN OUTDOOR KITCHEN SIGNATURE PROLINE HOOD

BOKS100B

- Signature ProLine 6 burner stainless steel built-in barbecue with hood.
- Signature ProLine stainless steel built-in QuadBurner side burner.
- Granite tile top above the stylish concrete rendered cabinet.
- Stainless steel single door and 2 drawer storage cupboard.
- Stainless steel single door storage cupboard.
- Trim surround for BBQ and side burner.

ARTISAN OUTDOOR KITCHEN SIGNATURE PROLINE LID

BOKS101B

- Signature ProLine 6 burner stainless steel built-in barbecue with slimline lid.
- Signature ProLine stainless steel built-in QuadBurner side burner.
- Granite tile top above the stylish concrete rendered cabinet.
- Stainless steel single door and 2 drawer storage cupboard.
- Stainless steel single door storage cupboard.
- Trim surround for BBQ and side burner.





ARTISAN OUTDOOR KITCHEN SIGNATURE 3000SS MODULE

BS79920

- Signature 3000SS 4 Burner barbecue with stainless steel plates, grills and burners.
- Powerful built in side burner and stainless steel double doors and single door.
- Granite tile top above the stylish concrete rendered cabinet.
- Also available with Signature 3000S barbecue with rust resistant porcelain coated cast-iron cook tops. (BS79910)

ARTISAN OUTDOOR KITCHEN SIGNATURE 3000E MODULE

BS79900

- Signature 3000E 4 Burner barbecue with easy clean vitreous enamel roasting hood with window.
- Rust resistant porcelain coated cast iron cooktop.
- Powerful built in side burner and stainless steel double doors and single door.
- Granite tile top above the stylish concrete rendered cabinet.





ARTISAN OUTDOOR KITCHEN OUTDOOR DISPLAY FRIDGE MODULE

BS79950

- No kitchen is complete without a sink and tapware that is fit for purpose.
- · Can be plumbed to hot and cold water supply.
- Double door outdoor display fridge with commercial grade stainless steel exterior and condensation free glass doors.
- Plus stainless steel cupboard for extra storage.

ARTISAN OUTDOOR KITCHEN CORNER UNIT

BS77310

- Granite tile top with alloy rendered frame and adjustable feet.
- · Ideal for L-shape configurations.



DISCOVERY OUTDOOR KITCHEN

Enjoy a powerful performance every time. This clever modular model lets you add almost anything from drawers and cupboards to the kitchen sink.



DISCOVERY 1100S 4 BURNER STAINLESS STEEL OUTDOOR KITCHEN

BD79640

- Stainless steel roasting hood with large glass viewing window.
- Durable stainless steel barbecue frame and rust resistent porcelain coated cast iron cooktop.
- Powerful cast iron burners with stainless steel vaporizers.
- Robust heavy duty cabinets constructed from stainless steel with stainless steel tops.
- Also available in 5 burner (BD79650).

DISCOVERY 1100E 4 BURNER, ENAMEL OUTDOOR KITCHEN

BD79542

- Vitreous enamel roll back roasting Hood with large viewing window and temperature gauge.
- Durable vitreous enamel barbecue frame with rust resistant porcelain coated cast iron cooktop.
- Robust heavy duty cabinets constructed from powder coated steel in Charcoal finish.
- Also available in 5 burner (BD79552) and 3 burner (BD79532).



STAINLESS
STEEL CABINET
- NO DRAWER
(REVERSIBLE DOOR)

BD77030





STAINLESS STEEL CABINET WITH DRAWER

BD77020



POWDER COATED

BURNER

BD77042

CABINET WITH SIDE





POWDER COATED CABINET WITH DRAWER

BD77022

STAINLESS STEEL CABINET WITH SIDE BURNER

BD77040





STAINLESS STEEL CABINET WITH SINK

BD77010





POWDER COATED
CABINET WITH SINK

BD77012

STAINLESS STEEL SIDE SHELF - NO BURNER

BD77230





STAINLESS STEEL SIDE SHELF WITH SIDE BURNER

BD77240



SIGNATURE PROLINE OUTDOOR CANOPY RANGEHOOD

BRC214SA

- Commercial grade 304 stainless steel wall mounted canopy rangehood; designed and purpose-built for alfresco kitchens and bbq areas,
- Twin motor with max. airflow of 2300m³/hr
- · 4 speed fan control
- 4 LED downlights
- Stylish stainless steel baffle filters
- · Remote control



190L DOUBLE DOOR

BS28200



120L SINGLE DOOR

BS28130



OUTDOOR DISPLAY FRIDGES

Designed for the harsh Australian climate, BeefEater's range of outdoor display fridges have the power to keep your drinks perfectly chilled on even the hottest days.

- 1. Designed for outdoor use, the BeefEater cabinet has been tested to 43°C in the shade and has a 304 grade stainless steel finish, making it ideal for usage in a harsh Australian climate.
- 2. The insulated and heated double glazed glass doors allow you to see all of your drinks at a glance while the heated door prevents condensation for even better visibility.
- 3. IPX4 rated the cabinet is protected against splashes of water for at least 5 minutes, making it perfect for use within a built-in outdoor kitchen.
- **4.** The external electronic controls allow you to set the temperature for your cabinet at the touch of a button, with a temperature range of -2°C to 8°C.



OUTDOOR BUILT-IN COMPONENTS

Our impressive modular outdoor kitchen range of built-in components will help you create an outdoor haven for your home. Because it's those little extras that help make something really special. From more cupboards, drawers and side burner, we've thought of everything. All you need to do is decide which extras to choose.

STAINLESS STEEL SINGLE STORAGE DOOR WITH 2 DRAWERS

BS24230





STAINLESS STEEL DOOR AND PROPANE DRAWER COMBO

BS24240

STAINLESS STEEL DOUBLE DRAWER

BS24200





STAINLESS STEEL PROPANE TANK DRAWER

BS24210

STAINLESS STEEL DOUBLE DOOR

BS23150





STAINLESS STEEL SINGLE DOOR

BDS23140

STAINLESS STEEL BUILT-IN SIDE BURNER

BS26410



Accessories

The right accessories can make all the difference to your barbecue experience. So when you choose our high-quality accessories for your BeefEater barbecue, you'll enjoy easy, effortless entertaining every time.

To see the full range of BeefEater Accessories including trim kits, covers, conversion kits and more visit shop.beefeaterbbq.com.au or see your BeefEater specialist retailer.



 $\ensuremath{^{\#}}\textsc{Full}$ range of covers available to suit all mobile and built-in models.





BUGG cover barbecue only

BB94550

BB94560 BUGG trolley cover (Bigg Bugg BACB200A)





BS94493, BS94494, BS94495 Signature built-in barbecue cover, 3, 4, 5 burner

BS94463, BS94464, BS94465



BB95140 BUGG natural gas kit#



BB94992





cookware and utensils



BB94923 3 piece tool set



BS26410 Signature built-in 21MJ side burner



BB92975

Baking dish enamel

BB92965

BB94935

Pizza stone and spatula



BD94941 Brass brush



Professional barbecue tongs



BBB070015 BUGG Plancha plate (Bigg Bugg BACB300A)

BD94945

(with integrated vegetable tray)



BB94982 Digital thermometer



BD94969 Multi functional barbecue




BD93523, BD93524, BD93525



Large foil tray (10 pack) (BD94985 small foil tray 10 pack)







Specifications

BUGG		Height (mm)*	Width (mm)*	Depth (mm)*	Weight (kg)	Total MJ/hr
BB722AA	BIGG BUGG Amber	1075	1318	656	44.7	33
BB722BA	BIGG BUGG Black	1075	1318	656	44.7	33
BB49924	BUGG Amber with stand	1035	1088	702	31	20
BB49926	BUGG Graphite with stand	1035	1088	702	31	20
BB18224	BUGG Amber	387	554	580	21	20
BB18226	BUGG Graphite	387	554	580	21	20
Signature SL4000 mobi		Height (mm)*	Width (mm)*	Depth (mm)*	Weight (kg)	MJ/hr
BS30060	Signature SL4000, 5 Burner	1230	1970	587	78	116
BS30050	Signature SL4000, 4 Burner	1230	1815	587	68	97
Signature premium plus		Height (mm)*	Width (mm)*	Depth (mm)*	Weight (kg)	MJ/hr
BS19640	Signature Premium Plus, 5 Burner	1230	1970	587	78	116
BS19440	Signature Premium Plus, 4 Burner	1230	1815	587	68	97
Signature plus porcelain		Height (mm)*	Width (mm)*	Depth (mm)*	Weight (kg)	MJ/hr
BS19650	Signature Plus, 5 Burner	1230	1970	587	78	116
BS19750	Signature Plus, 4 Burner	1230	1815	587	68	97
Signature 3000 mobile	signatare mas, i same.	Height (mm)*	Width (mm)*	Depth (mm)*	Weight (kg)	MJ/hr
BS19242	4 Burner 3000E	1230	1486	587	113	76
BS19252	5 Burner 3000E	1230	1643	587	119	95
BS19340	4 Burner 3000S	1230	1486	587	113	76
BS19350	5 Burner 3000S	1230	1643	587	119	95
Discovery 1100 mobile	5 Buillet 50005	Height (mm)*	Width (mm)*	Depth (mm)*	Weight (kg)	MJ/hr
BD47832	Discovery 1100E, 3 Burner	1160	1409	591	Weight (kg)	51
BD47832 BD47842	Discovery 1100E, 4 Burner	1160	1569	591	89	68
BD47842 BD47852		1160	1726	591	97	85
BD47832 BD47940	Discovery 1100E, 5 Burner	1160	1409	591	81	68
	Discovery 1100S, 4 Burner				89	85
BD47950	Discovery 1100S, 5 Burner	1160	1569	591		
Discovery 1000 mobile BDMG420BA	Discourse 1000F 4 Durant	Height (mm)*	Width (mm)*	Depth (mm)*	Weight (kg)	MJ/hr 60
	Discovery 1000E, 4 Burner		1630	574	77	
BDMG520BA	Discovery 1000E, 5 Burner	1145	1810	574	91	75
BDMG424BA	Discovery 1000E, 4 Burner	1145	1630	574	79	60
BDMG524BA	Discovery 1000E, 5 Burner	1145	1810	574	93	75
Discovery clubman mobi		Height (mm)*	Width (mm)*	Depth (mm)*	Weight (kg)	MJ/hr
BD16440	Clubman 4 Burner stainless steel	900	920	577	65	72
BD16640	Clubman 4 Burner black	900	920	577	65	72
Signature ProLine built-i		Height (mm)*	Width (mm)*	Depth (mm)*	Weight (kg)	MJ/hr
BSH158SA	Signature ProLine™ integrated barbecue with hood	212	1053	540	63.5	71
BSL158SA	Signature ProLine™ integrated barbecue with lid	42	1053	540	54.5	71
BSW318SA	Signature ProLine™ integrated side burner with lid	42	350			
Signature built-in				540	18	23
BS31560		Height (mm)*	Width (mm)*	Depth (mm)*	Weight (kg)	MJ/hr
	Signature SL4000, 5 Burner	564	Width (mm)* 1334	Depth (mm)* 578	Weight (kg) 161	MJ/hr 116
BS31550	Signature SL4000, 4 Burner	564 564	Width (mm)* 1334 1177	Depth (mm)* 578 578	Weight (kg) 161 150	MJ/hr 116 97
BS31550 BS1285OS	Signature SL4000, 4 Burner Signature 3000SS, 5 Burner	564 564 528	Width (mm)* 1334 1177 973	Depth (mm)* 578 578 578	Weight (kg) 161 150 68	MJ/hr 116 97 95
BS31550 BS12850S BS12840S	Signature SL4000, 4 Burner Signature 3000SS, 5 Burner Signature 3000SS, 4 Burner	564 564 528 528	Width (mm)* 1334 1177 973 816	Depth (mm)* 578 578 578 578 578	Weight (kg) 161 150 68 65	MJ/hr 116 97 95 76
BS31550 BS12850S BS12840S BS12350	Signature SL4000, 4 Burner Signature 3000SS, 5 Burner Signature 3000SS, 4 Burner Signature 3000S, 5 Burner, flame failure	564 564 528 528 528	Width (mm)* 1334 1177 973 816 973	Depth (mm)* 578 578 578 578 578 578	Weight (kg) 161 150 68 65	MJ/hr 116 97 95 76 95
BS31550 BS12850S BS12840S BS12350	Signature SL4000, 4 Burner Signature 3000SS, 5 Burner Signature 3000SS, 4 Burner	564 564 528 528	Width (mm)* 1334 1177 973 816	Depth (mm)* 578 578 578 578 578	Weight (kg) 161 150 68 65	MJ/hr 116 97 95 76 95 76
BS31550 BS12850S BS12840S BS12350 BS12340	Signature SL4000, 4 Burner Signature 3000SS, 5 Burner Signature 3000SS, 4 Burner Signature 3000S, 5 Burner, flame failure	564 564 528 528 528	Width (mm)* 1334 1177 973 816 973	Depth (mm)* 578 578 578 578 578 578	Weight (kg) 161 150 68 65	MJ/hr 116 97 95 76 95
BS31550 BS12850S BS12840S BS12350 BS12340 BS12850	Signature SL4000, 4 Burner Signature 3000SS, 5 Burner Signature 3000SS, 4 Burner Signature 3000S, 5 Burner, flame failure Signature 3000S, 4 Burner, flame failure	564 564 528 528 528 528	Width (mm)* 1334 1177 973 816 973 816	Depth (mm)* 578 578 578 578 578 578 578 578	Weight (kg) 161 150 68 65 68	MJ/hr 116 97 95 76 95 76
BS31550 BS12850S BS12840S BS12350 BS12340 BS12850 BS12840	Signature SL4000, 4 Burner Signature 3000SS, 5 Burner Signature 3000SS, 4 Burner Signature 3000S, 5 Burner, flame failure Signature 3000S, 4 Burner, flame failure Signature 3000S, 5 Burner	564 564 528 528 528 528 528 528	Width (mm)* 1334 1177 973 816 973 816 973	Depth (mm)* 578 578 578 578 578 578 578 578 578 578	Weight (kg) 161 150 68 65 68 65 68	MJ/hr 116 97 95 76 95 76 95
BS31550 BS12850S BS12840S BS12350 BS12340 BS12850 BS12840 BS19952 BS19942	Signature SL4000, 4 Burner Signature 3000SS, 5 Burner Signature 3000SS, 4 Burner Signature 3000S, 5 Burner, flame failure Signature 3000S, 4 Burner, flame failure Signature 3000S, 5 Burner Signature 3000S, 4 Burner	564 564 528 528 528 528 528 528 528	Width (mm)* 1334 1177 973 816 973 816 973 816	Depth (mm)* 578 578 578 578 578 578 578 57	Weight (kg) 161 150 68 65 68 65 68 65	MJ/hr 116 97 95 76 95 76 95 76
BS31550 BS12850S BS12840S BS12350 BS12340 BS12850 BS12840 BS19952 BS19942	Signature SL4000, 4 Burner Signature 3000SS, 5 Burner Signature 3000SS, 4 Burner Signature 3000S, 5 Burner, flame failure Signature 3000S, 4 Burner, flame failure Signature 3000S, 5 Burner Signature 3000S, 4 Burner Signature 3000S, 5 Burner	564 564 528 528 528 528 528 528 528 528	Width (mm)* 1334 1177 973 816 973 816 973 816 973	Depth (mm)* 578 578 578 578 578 578 578 57	Weight (kg) 161 150 68 65 68 65 68 65 68	MJ/hr 116 97 95 76 95 76 95 76 95 76 95
BS31550 BS12850S BS12840S BS12350 BS12340 BS12840 BS12840 BS19952 BS19942 BSB2040SA NEW	Signature SL4000, 4 Burner Signature 3000SS, 5 Burner Signature 3000SS, 4 Burner Signature 3000S, 5 Burner, flame failure Signature 3000S, 4 Burner, flame failure Signature 3000S, 5 Burner Signature 3000S, 5 Burner Signature 3000E, 5 Burner Signature 3000E, 4 Burner	564 564 528 528 528 528 528 528 528 528 528	Width (mm)* 1334 1177 973 816 973 816 973 816 973 816 973 816	Depth (mm)* 578 578 578 578 578 578 578 57	Weight (kg) 161 150 68 65 68 65 68 65 68 65 68	MJ/hr 116 97 95 76 95 76 95 76 95 76 95 76
BS31550 BS12850S BS12840S BS12350 BS12340 BS12850 BS12840 BS19952 BS19942 BSB2040SA NEW BSB2050SA NEW	Signature SL4000, 4 Burner Signature 3000SS, 5 Burner Signature 3000SS, 4 Burner Signature 3000S, 5 Burner, flame failure Signature 3000S, 4 Burner, flame failure Signature 3000S, 5 Burner Signature 3000S, 4 Burner Signature 3000E, 5 Burner Signature 3000E, 4 Burner Signature 3000E, 4 Burner	564 564 528 528 528 528 528 528 528 528 528 528	Width (mm)* 1334 1177 973 816 973 816 973 816 973 816 817	Depth (mm)* 578 578 578 578 578 578 578 57	Weight (kg) 161 150 68 65 68 65 68 65 68 65 68 65 68 65 61	MJ/hr 116 97 95 76 95 76 95 76 95 76 68
BS31550 BS12850S BS12840S BS12350 BS12340 BS12850 BS12840 BS19952 BS19942 BSB2040SA NEW Discovery 1100 built-in	Signature SL4000, 4 Burner Signature 3000SS, 5 Burner Signature 3000SS, 4 Burner Signature 3000S, 5 Burner, flame failure Signature 3000S, 4 Burner, flame failure Signature 3000S, 5 Burner Signature 3000S, 4 Burner Signature 3000E, 5 Burner Signature 3000E, 4 Burner Signature 3000E, 4 Burner	564 564 528 528 528 528 528 528 528 528	Width (mm)* 1334 1177 973 816 973 816 973 816 973 816 973 817 995	Depth (mm)* 578 578 578 578 578 578 578 57	Weight (kg) 161 150 68 65 68 65 68 65 68 65 68 72	MJ/hr 116 97 95 76 95 76 95 76 95 76 68 85
BS31550 BS12850S BS12840S BS12350 BS12340 BS12850 BS12840 BS19952 BS19942 BSB2040SA NEW Discovery 1100 built-in BD16340	Signature SL4000, 4 Burner Signature 3000SS, 5 Burner Signature 3000SS, 4 Burner Signature 3000S, 5 Burner, flame failure Signature 3000S, 4 Burner, flame failure Signature 3000S, 5 Burner Signature 3000S, 4 Burner Signature 3000E, 5 Burner Signature 3000E, 5 Burner Signature 2000ES, 4 burner Signature 2000ES, 5 burner	564 564 528 528 528 528 528 528 528 528	Width (mm)* 1334 1177 973 816 973 816 973 816 973 816 973 817 995 Width (mm)*	Depth (mm)* 578 578 578 578 578 578 578 57	Weight (kg) 161 150 68 65 68 65 68 65 68 65 Weight (kg)	MJ/hr 116 97 95 76 95 76 95 76 95 76 85 MJ/hr
BS31550 BS12850S BS12840S BS12350 BS12340 BS12850 BS12840 BS19952 BS19942 BSB2040SA NEW Discovery 1100 built-in BD16340 BD16350	Signature SL4000, 4 Burner Signature 3000SS, 5 Burner Signature 3000SS, 4 Burner Signature 3000S, 5 Burner, flame failure Signature 3000S, 4 Burner, flame failure Signature 3000S, 5 Burner Signature 3000S, 4 Burner Signature 3000E, 5 Burner Signature 3000E, 5 Burner Signature 2000ES, 4 burner Signature 2000ES, 5 burner	564 564 528 528 528 528 528 528 528 528	Width (mm)* 1334 1177 973 816 973 816 973 816 973 816 975 Width (mm)* 849	Depth (mm)* 578 578 578 578 578 578 578 57	Weight (kg) 161 150 68 65 68 65 68 65 68 05 Weight (kg)	MJ/hr 116 97 95 76 95 76 95 76 95 76 68 85 MJ/hr 68
BS31550 BS31550 BS12850S BS12840S BS12350 BS12340 BS12840 BS19952 BS19942 BSB2040SA NEW Discovery 1100 built-in BD16340 BD16350 BD16232 BD16242	Signature SL4000, 4 Burner Signature 3000SS, 5 Burner Signature 3000SS, 4 Burner Signature 3000S, 5 Burner, flame failure Signature 3000S, 4 Burner, flame failure Signature 3000S, 5 Burner Signature 3000S, 4 Burner Signature 3000E, 5 Burner Signature 3000E, 5 Burner Signature 2000ES, 4 burner Signature 2000ES, 5 burner Discovery 1100S, 4 Burner Discovery 1100S, 5 Burner	564 564 564 528 528 528 528 528 528 528 528 528 510 510 Height (mm)* 525	Width (mm)* 1334 1177 973 816 973 816 973 816 973 816 975 Width (mm)* 849 100	Depth (mm)* 578 578 578 578 578 578 578 57	Weight (kg) 161 150 68 65 68 65 68 65 68 65 Weight (kg) 51 58	MJ/hr 116 97 95 76 95 76 95 76 95 76 68 85 MJ/hr 68 85

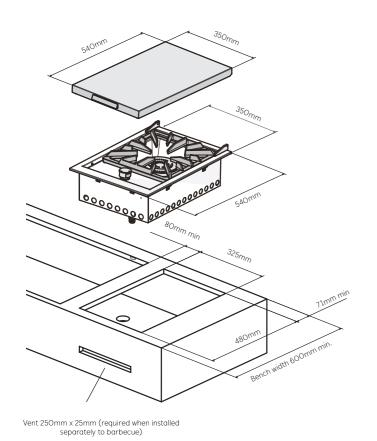
Artisan outdoor kitche				Height (mm)*	Width (mm)*	Depth (mm)*	MJ/hr
BOKS100B	Artisan Outdoor Kitchen, Signatu	ıre ProLine Hood		900-950	1750	742	71
BOKS101B	Artisan Outdoor Kitchen, Signature ProLine Lid			900-950	1750	742	71
BS79920	Artisan Outdoor Kitchen, Signature 3000SS module			900-950	1700	630	76
BS79910	Artisan Outdoor Kitchen, Signature 3000S module			900-950	1700	630	76
BS79900	Artisan Outdoor Kitchen, Signature 3000E module			900-950	1700	630	76
BS79950	Artisan Outdoor Kitchen, outdoo	r display fridge and	sink module	900-950	1645	630	
BS77310	Artisan Outdoor Kitchen, corner	unit		900-950	630	630	
Discovery 1100 outdo	or kitchen			Height (mm)*	Width (mm)*	Depth (mm)*	MJ/hr
BD79650	Discovery 1100S, 5 Burner, stainl	ess steel outdoor kit	tchen	1170	1919	592	85
BD79460	Discovery 1100S, 4 Burner, stainl	ess steel outdoor kit	tchen	1170	1763	592	68
BD77030	Stainless steel cabinet no drawer	(reversible door)		895	500	550	
BD77020	Stainless steel cabinet with drawe	er		895	500	550	
BD77040	Stainless steel cabinet with side b	ourner		895	500	550	
BD77010	Stainless steel cabinet with sink			895	500	550	
BD79552	Discovery 1100E, 5 Burner, enam	nel outdoor kitchen		1170	2027	592	85
BD79542	Discovery 1100E, 4 Burner, enam	nel outdoor kitchen		1170	1919	592	68
BD79532	Discovery 1100E, 3 Burner, enam	nel outdoor kitchen		1170	1763	592	51
BD77032	Powder coated cabinet no drawe	r (reversible door)		895	500	550	
BD77022	Powder coated cabinet with draw	ver		895	500	550	
BD77042	Powder coated cabinet with side	burner		895	500	550	
BD77012	Powder coated cabinet with sink			895	500	550	
Rangehood		Height (mm)*	Width (mm)*	Depth (mm)*		Max. Airflow	Sound Leve
BRC214SA NEW	Rangehood stainless steel	780-1077	1220	730		2300 m3/h	Min. 54 dB(<i>A</i>
Outdoor display fridge		Height (mm)*	Width (mm)*	Depth (mm)*	Net capacity (I)	Adjustable shelves	Lockable
BS28200	Stainless steel double door	850	865	495	190	Yes	Yes
BS28130	Stainless steel single door	850	555	495	118	Yes	Yes
Built-in accessories	Туре	Cut out width (mm)	Cut out height (mm)	Cut-out depth (mm)	Overall width (mm)	Overall height (mm)	Overall dept (mm)
BS23140	Stainless steel single door	400	495	51	457	559	51
BS23150	Stainless steel double door	781	495	51	838	559	51
BS24200	Stainless steel double drawer	324	495	527	381	559	521
BS24210	Stainless steel propane tank drawer	375	521	425	419	572	419
BS24230	Stainless steel single storage door with 2 drawers	787	495	527	838	559	521
BS24240	Stainless steel door and propane drawer combo	787	495	425	838	559	419
BS26410	Signature built in side burner	220	100	412	360	100	510
Discovery Built-in accessories	Туре						
BD23117	Built-In Bracket for Discovery 110	OOS Built-In Barbec	ue				
BD23115	Built-In Bracket for Discovery 110	OOE Built-In Barbec	ue				
BD23107	Built-In Bracket for Discovery 10	OOR Built-In Barbed	cue				
Built In Trim Kits	Туре						
BD23145	Trim Kit for Discovery 1100 5 but	rner Built-In barbec	ue				
BD23144	Trim Kit for Discovery 1100 4 but	rner Built-In barbec	ue				
BD23143	Trim Kit for Discovery 1100 3 but	rner Built-In barbec	ue				
BS23135	Trim Kit for Signature 3000E/S	o burner Bullt-In ba	rbecue				
BS23135 BS23134	Trim Kit for Signature 3000E/S						

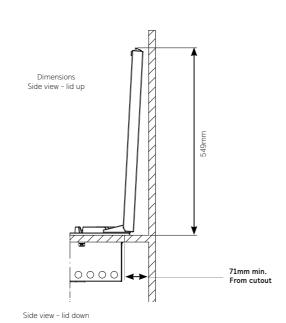
^{*}Please note: Dimensions shown in the table above are product dimensions only.

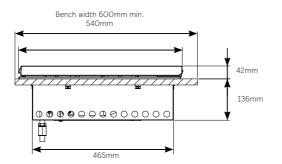
*Please note: Dimensions shown in the table above are product dimensions only.

SIGNATURE PROLINE PRODUCT AND CUT-OUT DIMENSIONS

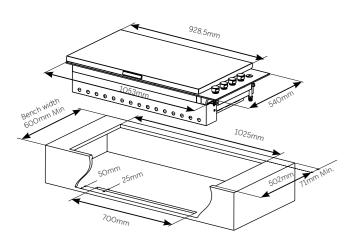
BSW318SA



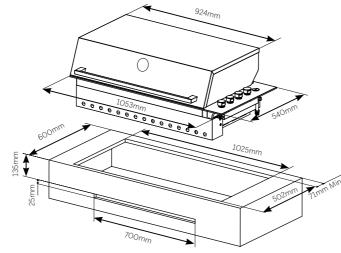




BSL158SA



BSH158SA



SIGNATURE SL BUILT-IN SERIES CUT OUT DIMENSIONS

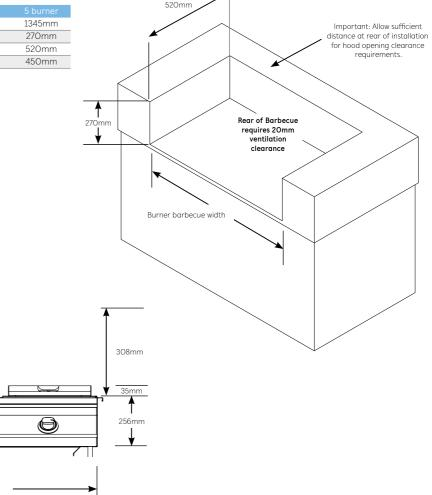
For built-in installations: islands, masonry,

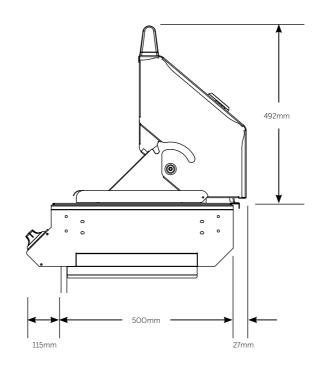
other non-combustible material structures.

4 burner – 855mm 5 burner – 1007mm

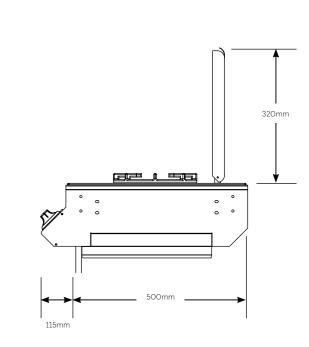
	5 burner
1190mm	1345mm
270mm	270mm
520mm	520mm
450mm	450mm
	1190mm 270mm 520mm

To suit models BS31560 and BS31550





4 burner Barbecue width — 1177mm 5 burner Barbecue width — 1334mm



Please note: Dimensions to be used as a guide only. All customers MUST refer to the user manual supplied with the product for detailed installation instructions.

Please note: Dimensions to be used as a guide only. All customers MUST refer to the user manual supplied with the product for detailed installation instructions.

Important: Allow sufficient distance at rear of installation for hood opening clearance requirements. Important: Rear of Barbecue requires 20mm ventilation Burner barbecue widt

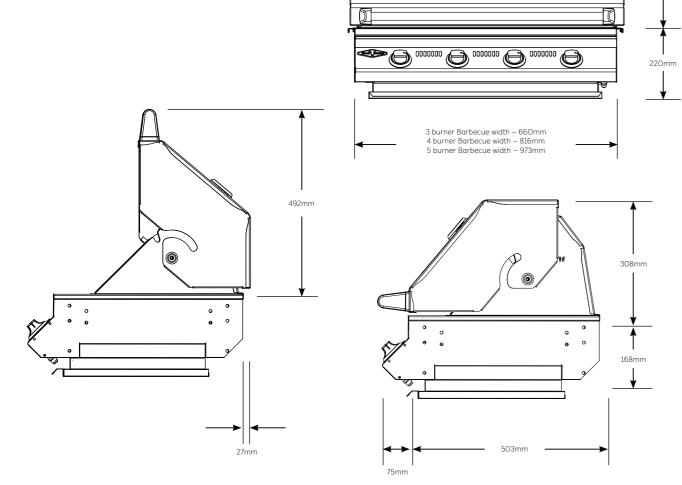
308mm

For built-in installations: islands, masonry, other non-combustible material structures.

Signature Series built-in burbecues	4 burner	
Width	828mm	985mm
Height	230mm	230mm
Depth (includes 20mm rear ventilation clearance)	520mm	520mm
Minimum clearance to combustible materials	450mm	450mm

Side / Wok Burner		
Width	220mm	220mm
Depth	412mm	412mm
Minimum clearance to combustible materials	450mm	450mm

To suit models B512850S, B512840S, B512350, B512340, B512850, B512840, B519952 and B519942



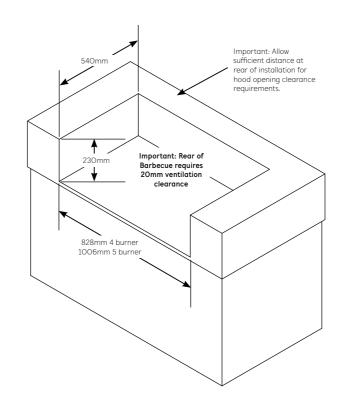
Please note: Dimensions to be used as a guide only. All customers MUST refer to the user manual supplied with the product for detailed installation instructions.

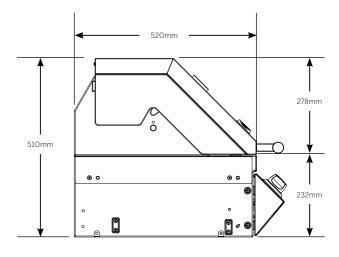
SIGNATURE 2000 BUILT-IN SERIES CUT OUT DIMENSIONS

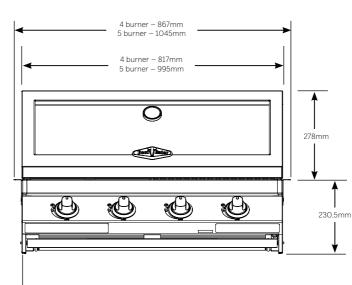
For built-in installations: islands, masonry, other non-combustible material structures.

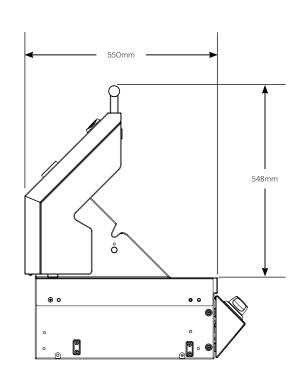
Signature Series Built-In Barbeque		
Width	828mm	1006mm
Height	230mm	230mm
Depth (includes 20mm rear ventilation clearance)	540mm	540mm
Minimum Clearance to Combustible Materials	450mm	450mm

To suit models BSB2O4OSA and BSB2O5OSA









Please note: Dimensions to be used as a guide only.

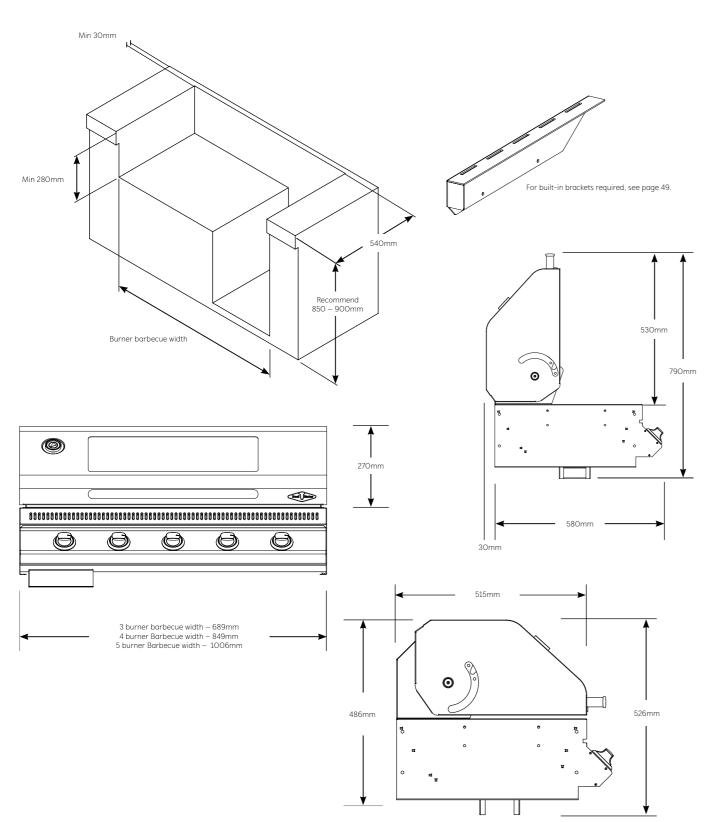
All customers MUST refer to the user manual supplied with the product for detailed installation instructions.

DISCOVERY 1100 BUILT-IN SERIES CUT OUT DIMENSIONS

For built-in installations: islands, masonry, other non-combustible material structures.

To suit models: 1100S and 1100E	3 burner	4 burner	5 burner
Width	720mm	880mm	1035mm
Height	280mm	280mm	280mm
Depth (includes 20mm rear ventilation clearance)	540mm	540mm	540mm
Clearance at rear (Min)	30mm	30mm	30mm
Minimum Clearance to Combustible Materials	450mm	450mm	450mm

To suit models BD16340, BD16350, BD16232, BD16242 and BD16252

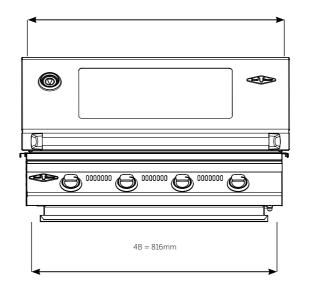


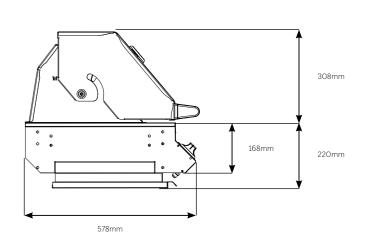
Please note: Dimensions to be used as a guide only. All customers MUST refer to the user manual supplied with the product for detailed installation instructions.

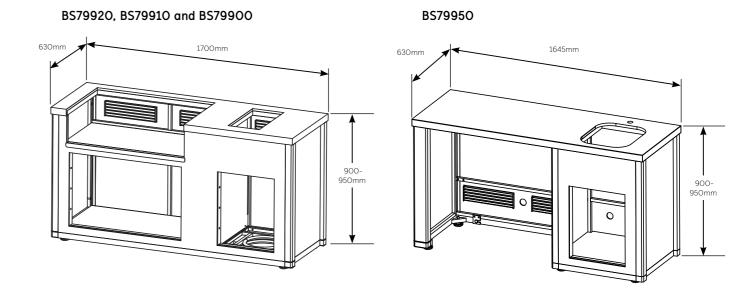
ARTISAN OUTDOOR KITCHEN CUT OUT DIMENSIONS

Signature 3000 4 burner barbecue

4B = 850mm









 $Please \ note: Dimensions \ to \ be \ used \ as \ a \ guide \ only. \ All \ customers \ MUST \ refer \ to \ the \ user \ manual \ supplied \ with \ the \ product \ for \ detailed \ installation \ instructions.$



For more information on all BeefEater products, or for dimension and installation information, call into your retailer, phone or email our customer care team or visit our website:

AUSTRALIA

phone: 1300 307 939 fax: 1800 356 669

email: customercare@electrolux.com.au

web: beefeaterbbq.com

NFW 7FALAND

phone: 0800 436 245 fax: 0800 225 088

email: customercare@electrolux.co.nz

web: beefeaterbbq.com

Not all models available in all stores, please check your local BeefEater retailer.

BeefEater. We are part of the Electrolux Family. To add a touch of professional inspiration to your home, visit electrolux.com.au

Electrolux Home Products Pty Ltd and Electrolux (NZ) Limited (collectively Electrolux) warrants that for domestic applications the Appliances featured in this brochure are free from defects in materials and workmanship for 2 years, and warrants that for featured accessories a period of 12 months, following the date of original purchase and subject to the conditions set out in the warranty card accompanying the product when purchased. This warranty is in addition to the other rights and warranties you may have under the Australian Consumer Law (ACL) and Electrolux will at all times comply with its obligations at law including the ACL. For New Zealand customers Electrolux will at all times comply with its obligations pursuant to law including the Consumer Guarantees Act, the Sale of Goods Act and the Fair Trading Act. Where appliances are purchased in NZ for commercial purposes the Consumer Guarantees Act does not apply.